



No. PDMA (SINDH)/(SITREP-4)/2025/6653

June 30th, 2025

Period Covered: 25-06-2025 10:00 PM to 30-06-2025 10:00 PM

DAILY SITUATION REPORT

Rainfall Recorded

(29-06-2025 8:00 PM to 30-06-2025 8:00 PM)

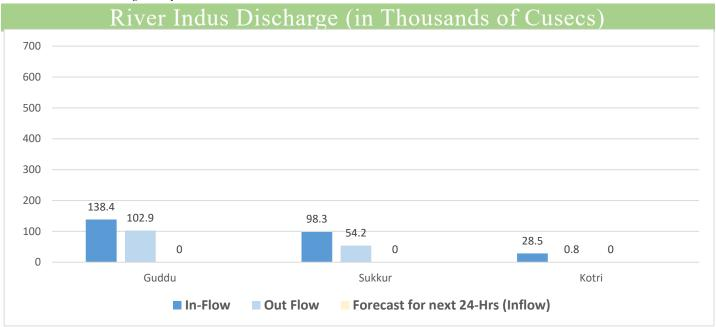
Sr	District	Taluka	Rain fall (mm)
01	-	-	-

Rain (mm) = 10 Rain (mm) >= 11 AND < 30 Rain (mm) >= 30 AND < 60

Source: CM Rainfall Portal.

Pakistan Meteorological Department has informed that hot & humid weather likely to prevail over most parts of the province, however isolated light rain/drizzle may occur in Tharparkar district.

Source: Pakistan Meteorological Department.



Source: Pakistan Meteorological Department - Flood Forecasting Division (FFD) - Bulletin No. B-016/25 Dated 30th June, 2025 11:00 (PST)

Causalities and Injuries (Last 24 hours)

Sr. No.	District		Death	S		Remarks
51.110.	District	M	F	C	T	Kemai Ks
01 Umerkot		ı	-	1	1	Playing around Sandy Dunes during rainfall, where a large amount of sand fell over them
02 Badin		-	-	1	1	Collapse of School Building
	Total		-	2	2	
Sr. No.	District	Injuries				Remarks
		M	F	C	T	
01	Umerkot	-	-	1	1	Playing around Sandy Dunes during rainfall, where a large amount of sand fell over them
Total		-	-	1	1	













Livestock Perished (Last 24 hours)

Sr.	District		Livestock Perished							
No.		Goat	Sheep	Cow	Buffalo	Camel	Other Animal	Total		
01	01 -		•	-	-	=	-	0		
	Total	0	0	0	0	0	0	0		

Damage of Infrastructure & Private Properties (Last 24 hours) Houses Damaged

S.no	District	House Damage					
5.110	District	Partial	Full	Total			
01	-	-	-	-			
	Total	-	-	-			

Roads, Bridges and other Infrastructure Damaged in (Last 24 hours)

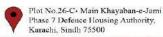
	District		Roads Tracks		Bridge				
S.no		Length of road damaged	Nature/extent of damage (fully/partially washed away / water over flow)	Traffic situation (Alternate route/diversion available)	Number of Bridges	Type of Bridge	Length of Bridge	Nature/ Extent of Damage Fully/ Partially washed	Traffic of situation (Alternate route/diversion available)
01	-	-	-	-	-	-	-	-	-
	Total	0	0	0	0	0	0	0	0

Crop Area Damaged in Acres (Last 24 hours)

			/
Sr. No.	District	Nature of Crop	Crop Area Damaged (in Acres)
01	-	-	-
To	otal	0	0

Status of Breaches (Last 24 hours)

Sr. No.	District	Taluka	No. of Breaches	Breach Point / Location	Plugging Status / Immediate Response	Remarks
01	-	-	-	-	-	-
	Total		0			







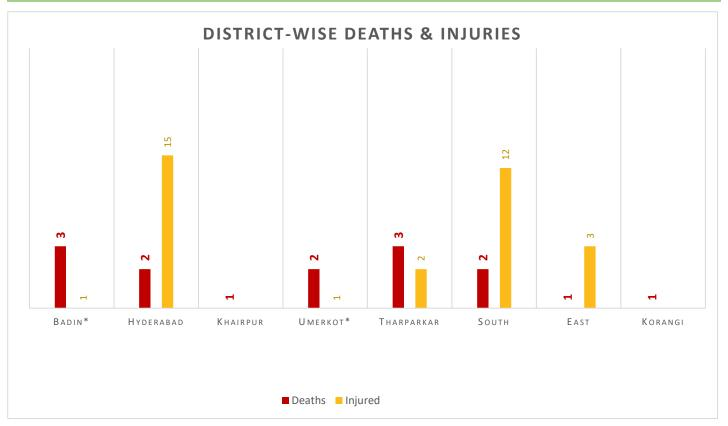


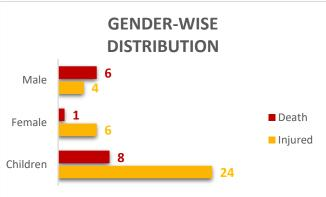


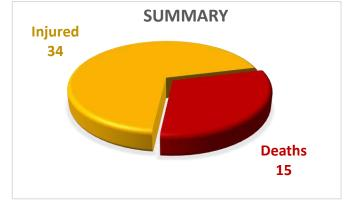




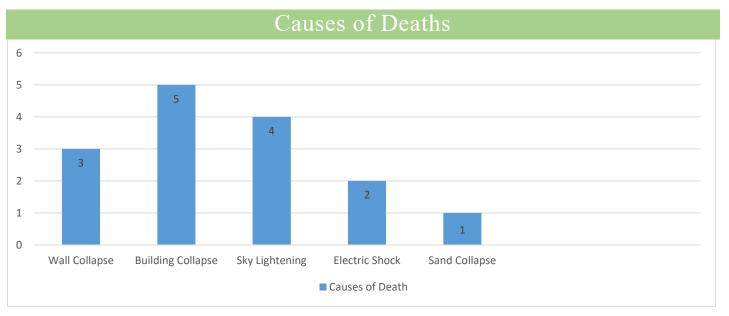
Cumulative Causalities – Deaths / Injuries (25-06-2025 to 30-06-2025)







Deaths & Injuries Data Source: Concerned Deputy Commissioners.













Cumulative Livestock Perished

Sr.			Livestock Perished								
No.	District	Goat	Sheep	Cow	Buffalo	Camel	Other Animal	Total			
01	Tharparkar	44	-	-	-	-	-	44			
02	Mirpurkhas	-	-	-	-	10	-	10			
	Total	44	0	0	0	10	0	54			

Source: Concerned Deputy Commissioners

Cumulative Damages of Infrastructure & Private Properties

C ma	District	Roads (Km)	Reidans	Houses			
S.no		Roaus (Kill)	Bridges	Partial	Full	Total	
01	South	-	-	1	-	1	
02	East	-	-	1	-	1	
Total		0	0	2	0	2	

Cumulative Crop Area Damaged (in Acres)

Sr. No.	District	Nature of Crop	Crop Area Damaged (in Acres)
01	-	-	-
		Total	0

Cumulative Status of Breaches

Sr. No.	District	Taluka	No. of Breaches	Breach Point / Location	Plugging Status / Immediate Response
01	Mirpurkhas	Sindhri	1	Doso Mimor Near Phollahdiyon Doulatabad Road Taluka Sindhri	Plugged
UI	Mirpurkiias	Kot Ghulam Muhammad	1	Puran Dustry Near 24 Mile Taluka KGM	
02	Sanghar	Shahdadpur	2.	Sada Wah Distry near Police Post Shahpur chakar.	Plugged by Irrigation Department.
02	Sanghai	Shandaupui	2	Babu Chann Distry Near Village Murad Ali Rind	Plugged with the help of Villagers
Total 4			4		

Flood Relief Activities Relief Camps Established (Last 24 hours)

	District	No of Household Affected	Displaced Persons (DPs)				amps nment		Persons in Relief Camps			
Sr.No			Male	Female	Children	Total	Relief Camps Establishment	Male	Female	Children	Total	
01	-	-	-	-	-	-	-	-	-	-	-	
	Total 0		0	0	0	0	-	0	0	0	0	

Employment of Boats: NTR

Employment of Aviation Assets: NTR

















Relief items / machinery / equipment dispatched in Last 24 hours by PDMA Sindh

Sr. No.	District	Item description	Quantity
01	-	-	-
		Total	0

Relief Camps Established by DDMAs/Deputy Commissioner

		sehold]	Displaced P	ersons (DPs	(i)	amps		Persons	in Relief Ca	mps	
Sr.No	District	No of Househ Affected	Male	Female	Children	Total	Relief Car Establish	Male	Female	Children	Total	
01	-					-	-	-	-	-	-	
Total		0	0	0	0	0	0	0	0	0	0	

Cumulative State of Relief Camps (from 25-06-2025 to 30-06-2025)

Sr. No.	District	No. Medical Camps	No. of Persons Treated	Cooked Food			
01	-	-	-	-			
Total		0	0	0			

Cumulative State of Rescue Operations by PDMA & DDMA

(25-06-2025 to 30-06-2025)

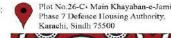
Sr. No.	District	No. Person Transported	No. of Persons Evacuated / Rescued	No. of Animal Transported			
01	-	-	-	-			
Total		0	0	0			

State of Relief and Rescue Operations by Rescue 1122 (last 24 hours)

NO.		Incident Reported (last 24 hours)	No. of Persons Evacuated / Rescued	No. of Person Transported	No. of Animal Transported	Remarks				
01	Karachi	1	22	22	0	Building Collapse Incident reported near Lyari Kharadar				
	Total	1	22	22	0					

Cumulative State of Relief and Rescue Operations by Rescue 1122

Sr. No.	District	No. of Incident Reported	No. of Persons Evacuated / Rescued	No. of Person Transported	No. of Animal Transported
01	Hyderabad	1	20	20	0
02	Karachi*	1	22	22	0
	Total	2	42	42	0





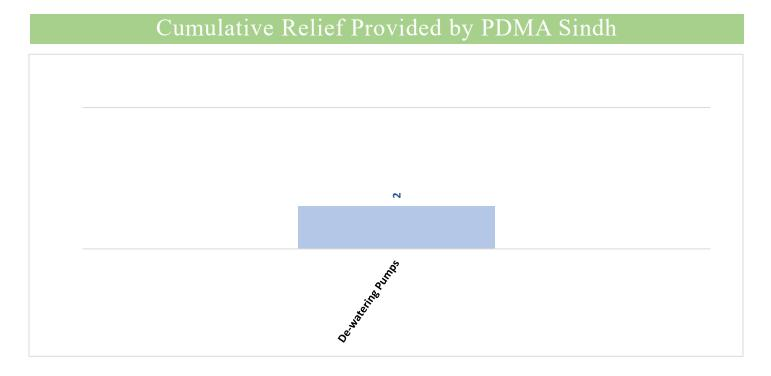












Sd/-**INCHARGE PEOC** PDMA SINDH













30-June-2025													REL	IEF PRO	IDED DU	RING MO	NSOON R	AINS 2025													
Division	n Karachi								Hyderabad								Larkano						Sukkur		Shaheed Benazirabad			Mirpurkhas			
Item Description	Karachi West	Karachi East	Karachi Central	Karachi South	Malir	Korangi	Keemari	Hyderabad	Matiari	Jamshoro	Dadu	Badin	Thatta	Sujawal	T.M.Khan	T. Allahyar	Shikarpur	Larkano	Kamber Shahdadkot	Jacobabad	Kashmore	Sukkur	Ghotki	Khairpur	Sanghar	SBA	N. Feroz	Tharparkar	Mirpurkhas	Umerkot	Grand Total
														ا	Relief Pro	vided by	PDMA														
De-watering Pump 90 HP Truck Mounted	-	-	-	-	-	-	-	-	-	-	-	-	-	-	-	-	-	-	-	-	-	-	-	-	-	-	-	-	-	-	-
De-watering Pump 40 HP Vehicle Mounted	-	-	-	-	-	-	-	-	-	-	-	-	-	-	-	-	-	-	-	-	-	-	-	-	-	-	-	-	-	-	-
De-watering Pump 30 HP Ground Standing	-	-	-	-	-	-	-	-	-	-	-	-	-	-	-	-	-	-	-	-	-	-	-	-	-	-	-	-	-	-	-
De-watering Pump 16 HP Ground Standing	-	-	-	-	-	-	-	-	-	-	-	-	-	-	-	-	-	-	-	-	-	-	-	-	-	2	-	-	-	-	2
Total	-	-	-	-	-	-	-	-	-	-	-	-	-	-	-	-	-	-	-	-	-	-	-	-	-	2	-	-	-	-	2